Accommodation Strategy

Adult Social Care and Public Health Cabinet Committee

6 December 2016

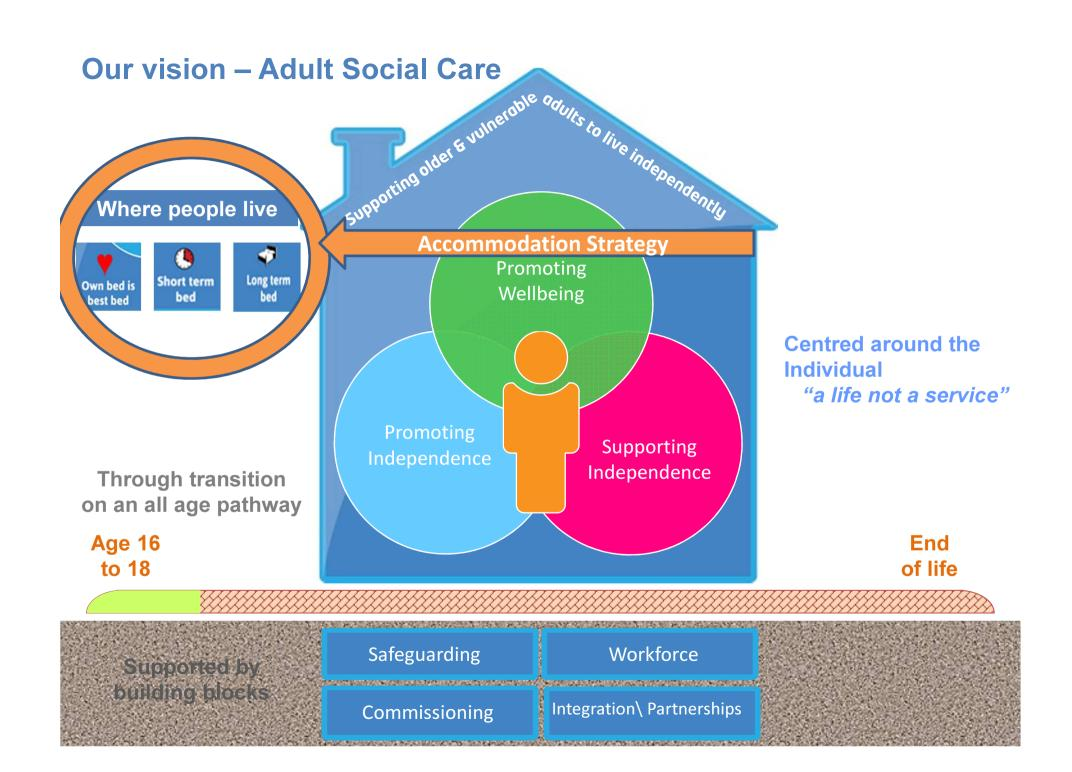


Christy Holden - Head of Commissioning



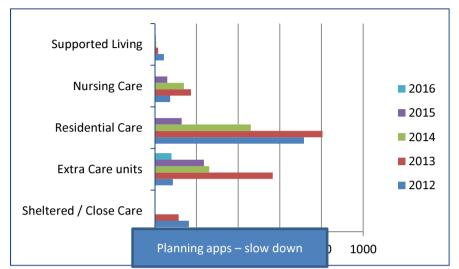







Accommodation Strategy



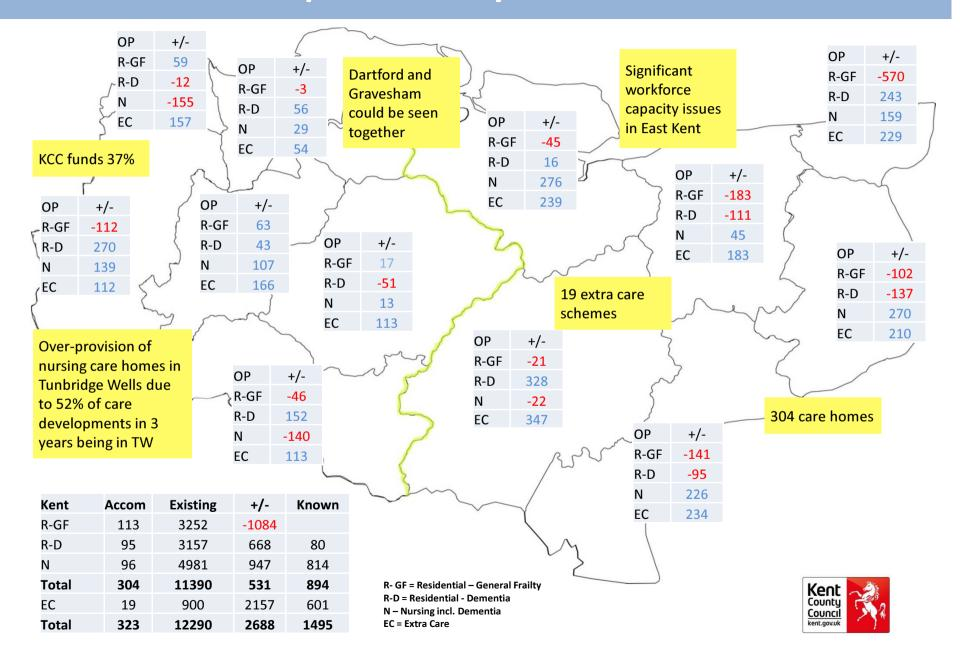




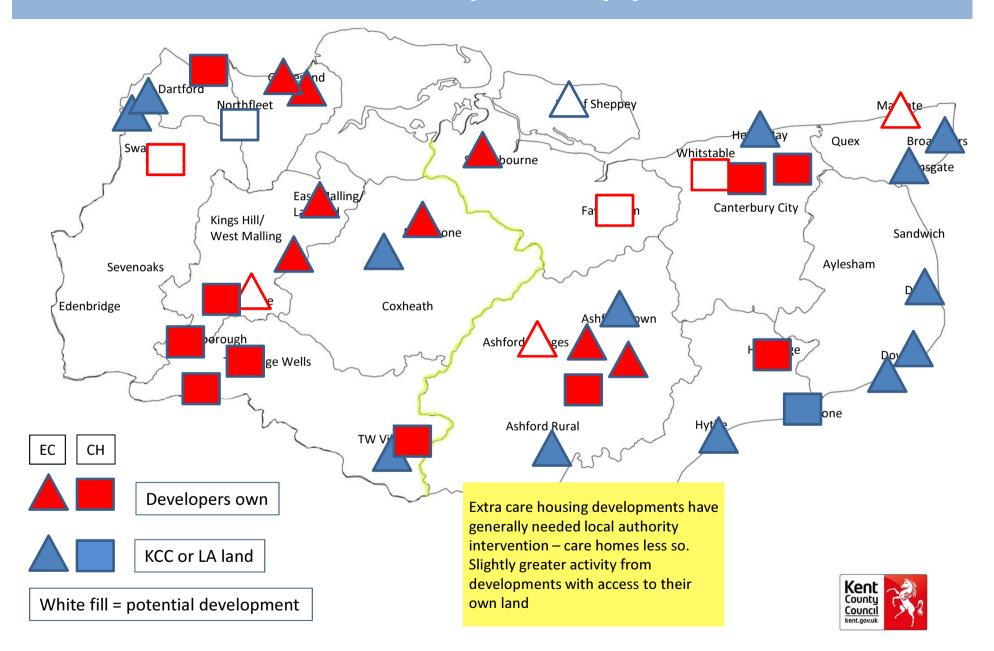




Older People Summary – November 2016



Recent developments/pipeline



Care Home Movement - Kent

	Total Care Homes 2014	Beds 2014	Average Size 2014	Total Closed	Beds closed	Average Size	Total Opened	Beds Opened	Average Size	Total Homes Apr-16	Total Beds Apr-16	Average Size Apr-16
Ashford	20	772	39	2	33	17	1	60	60	19	799	42
C4G	52	1703	33	8	143	18	2	120	60	46	1680	37
DGS	41	1690	41	6	189	32	2	59	30	37	1560	42
SKC	77	2224	29	7	170	24	0	0		70	2054	29
Swale	17	680	40	0	0		0	0		17	680	40
Thanet	49	1362	28	4	119	30	0	0		45	1243	28
WK	79	3164	40	7	204	29	4	212	53	76	3172	42
Total	335	11595	35	34	858	25	9	451	50	310	11188	36

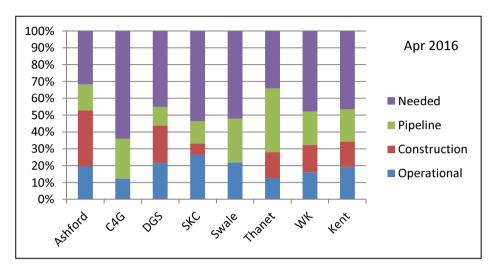
CQC data over 18 month period (2013-2014) showed average size of home registering was 57 beds and de-registering was 28 beds – Kent picture overall was av 35 beds, now av 36 – average size opening 50 beds; closing 25 beds

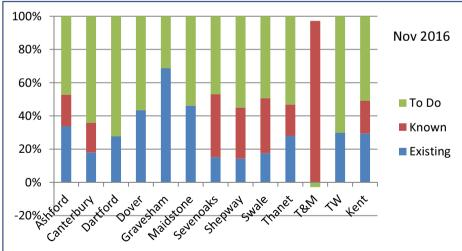
	Total Care Homes	Beds	Average Size	Total	Beds	Average	Total	Beds	Average	Total Homes	Total Beds	Average Size
	2014	2014	2014	Closed	closed	Size	Opened	Opened	Size	Nov-16	Nov-16	Nov-16
Ashford	20	772	39	3	55	18	1	60	60	18	777	42
C4G	52	1703	33	9	173	19	2	120	60	45	1650	37
DGS	41	1690	41	6	189	32	2	59	30	37	1560	42
SKC	77	2224	29	9	204	23	0	0	0	68	2020	29
Swale	17	680	40	0	0	0	0	0	0	17	680	40
Thanet	49	1362	28	4	119	30	0	0	0	45	1243	28
WK	79	3164	40	7	204	29	5	313	63	77	3273	42
Total	335	11595	35	38	944	25	9	451	50	307	11203	36

Spreadsheet issue – 307 homes vs 304 homes – 9 homes opened, 451 beds Net reduction of care homes between 2014 and 2016 – 29 homes – 493 beds (total closed 38; 944 beds)



Extra Care Housing





Targeting Canterbury through remodelling, SKC through new developments in New Romney and Swale through discussions with KCC Property

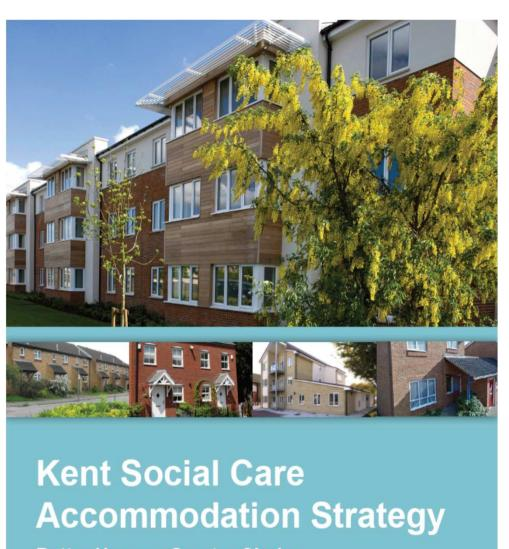
Opportunities with institutional investors, developers and land deals – Property and Finance leading on discussions and opportunities

Phase 3 Transformation assessment further evidences the benefit and need for more extra care housing – with additional focus, the forecasts may considerably increase

November 2016 was the first month since 2008 where no extra care housing schemes are under construction – active discussions with providers and developers, planning applications made



Accommodation for people with Learning Disabilities



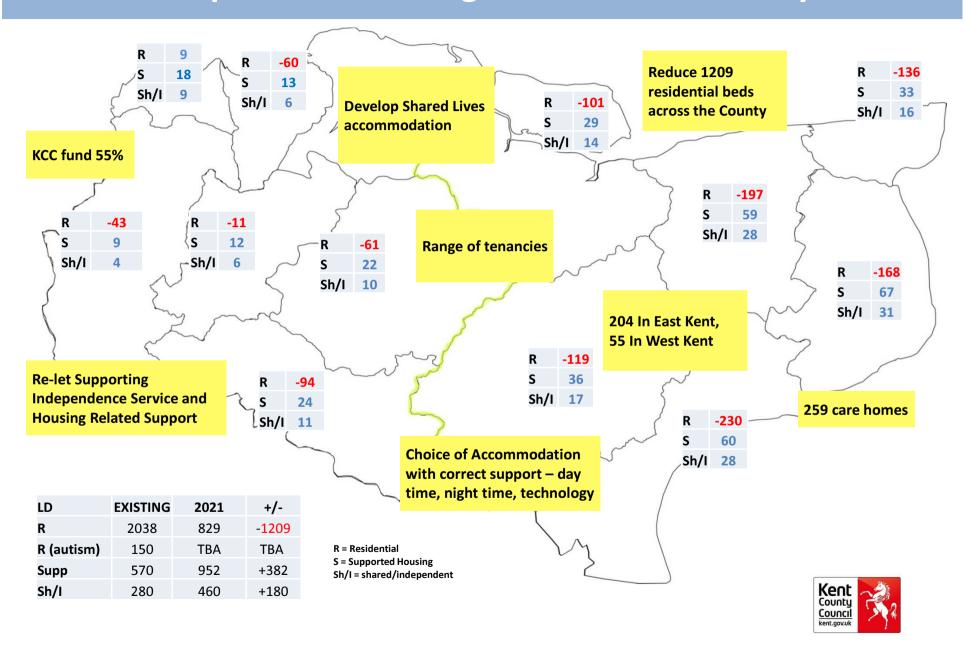
Better Homes: Greater Choice



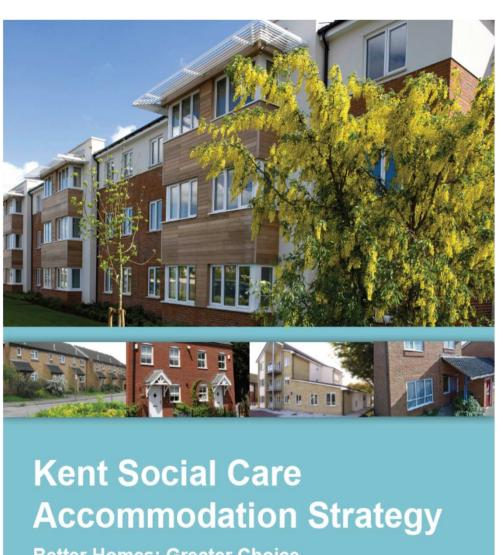




People with Learning Disabilities Summary



Accommodation for people with **Mental Health** needs



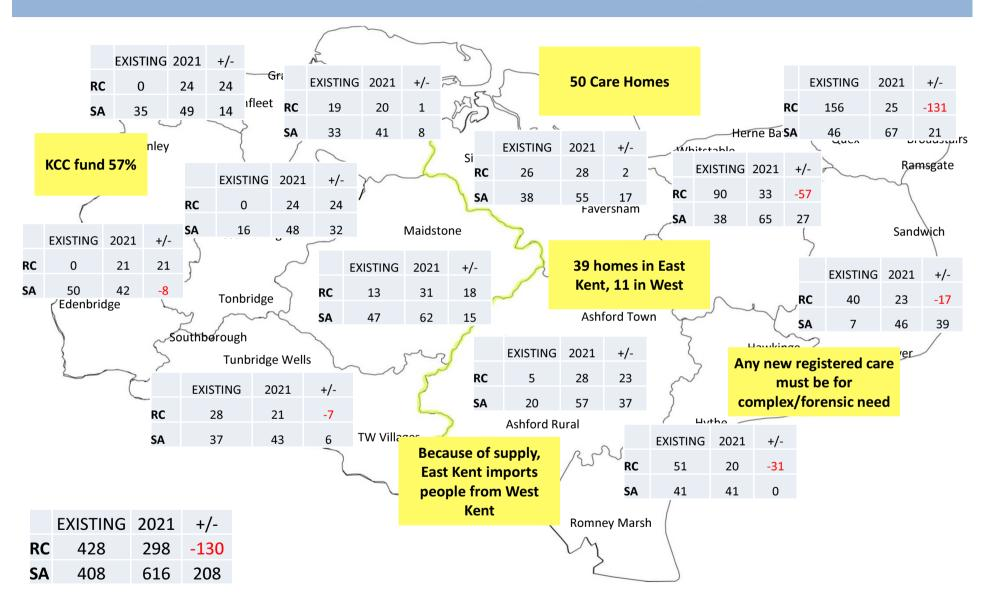
Better Homes: Greater Choice







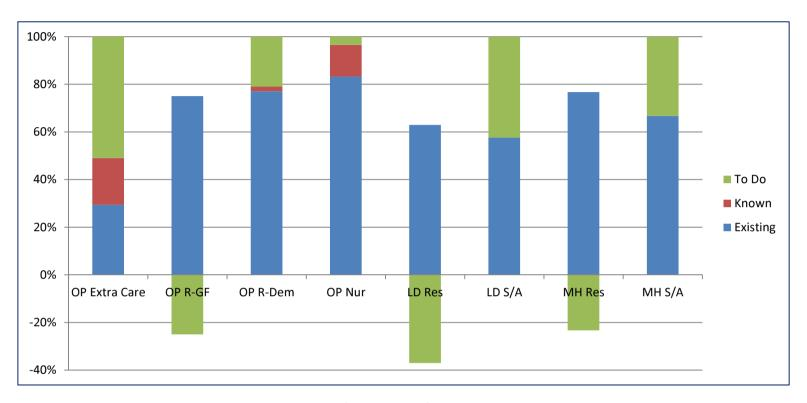
Mental Health Accommodation – by District



RC = Residential Care

SA = Supported Accommodation

Summary



Kent Profile – District Councils (housing) to support with extra care housing and supported accommodation; District Councils (planning) to support with all new developments needed; KCC Commissioners to work with providers on de-registering where needed



Accommodation Strategy - Implementation

- Continue to raise the profile of the Strategy supply and demand with stakeholders

 opportunities with Health with Estates Strategies; District Councils with new
 developments and Local Plans; One Public Estate
- 2. Work with the providers to diversify provision where appropriate
- 3. Framework launched for developers and providers through nominations agreements
- 4. Identify particular areas that need direct intervention i.e. would some developers consider schemes if land or financial input was on offer (capital, block contracting etc)?
- 5. Institutional Investment opportunities or other models Finance/Infrastructure leading on development of models
- 6. Review of policy/guidance
- 7. Opportunities for joint commissioning (i.e. Continuing HealthCare) and strategic market management



Accommodation Strategy – Particular areas

- 1. Isle of Sheppey need nursing care home and extra care housing formal project to start to take forward Infrastructure led
- 2. Thanet need nursing care homes, restrictions on workforce skill and capacity, sector project in development with Economic Development
- 3. Recent developments on east coast for extra care housing (mainly KCC former care homes), need approach for Tunbridge Wells and Sevenoaks with more of an owner/occupier model with some affordable rents period of implementation with new PFI scheme to open late Summer 2016
- Newer care home developments targeted mainly at self funders,
 offering high rates for local authority placements that are unaffordable
 ongoing review of placements, pricing and contract management
- 5. Target work for extra care housing in New Romney working with SDC with S106 opportunities and remodelling of existing schemes
- 6. Progress discussions with CCC on remodelling opportunities for extra care housing in the City



To Do:

People with Physical Disabilities

– due late 2016/ early 2017

People with Autism – Public Health undertaking needs assessment, to include accommodation

<u>Care Leavers</u> – 16-25 Accommodation and Support Working Group taking forward





Kent Social Care Accommodation Strategy

Better Homes: Greater Choice

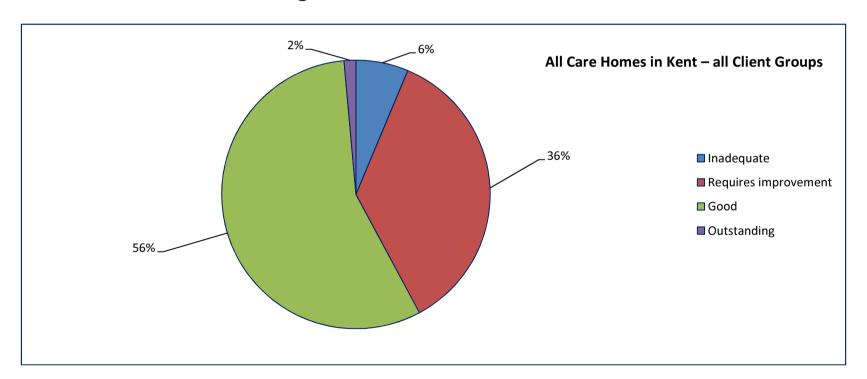






Overview of Quality in Kent

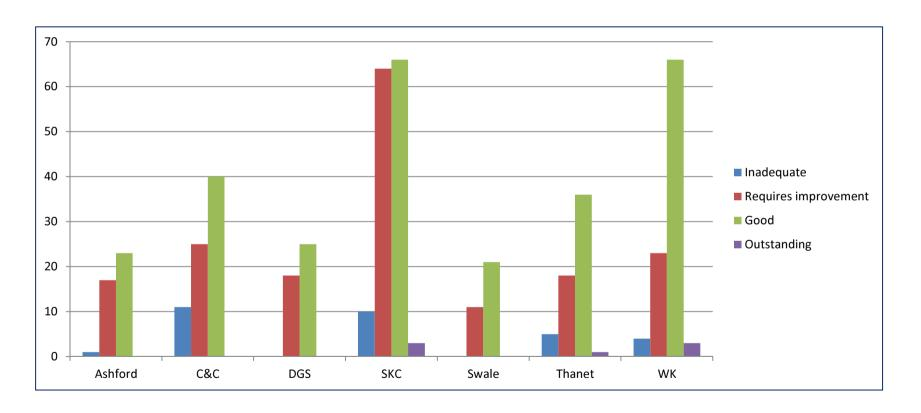
- CQC data as at 9 November 2016 816 locations in Kent
- 619 services rated; 635 ratings (75.9% services)
- 491 care homes rated covering 12,386 beds (81.8% homes; 84.4% beds)
- CQC registration for care homes is "care homes with nursing" and "care homes without nursing"





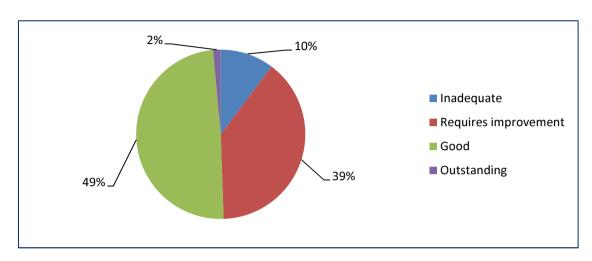
Overview of Quality in Kent – by CCG

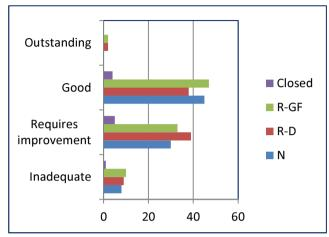
- What impact does local commissioning have on quality in care?
- Support to care homes; GPs, District Nursing, KMPT working with CCG's to look at themes, good practice, gaps

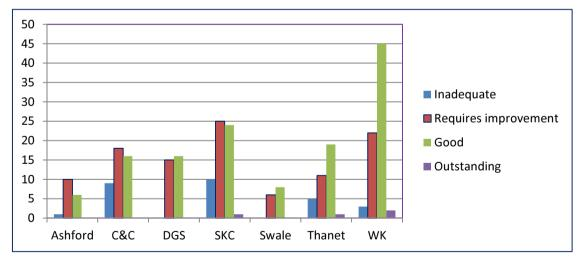


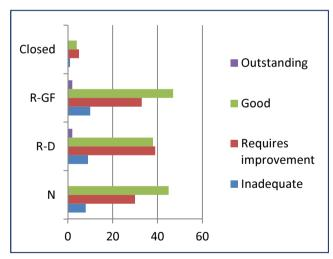


Overview of Quality in Kent – Older People





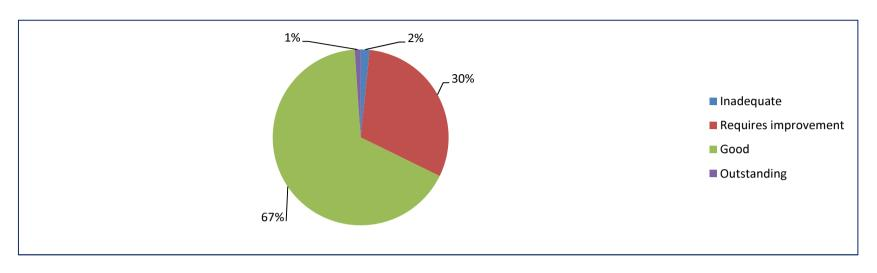


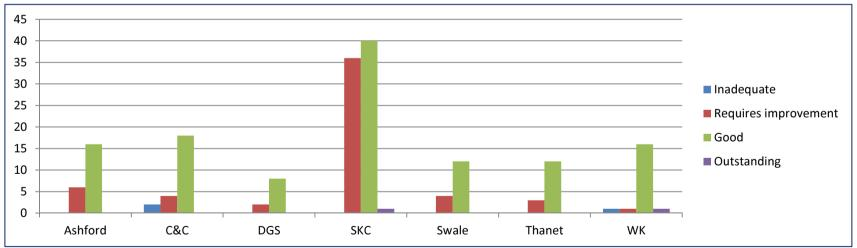


Focus on dementia services – need further split of nursing with dementia to look at themes – work with CCG's and KMPT regarding support to care homes – Dementia Risk Summits established



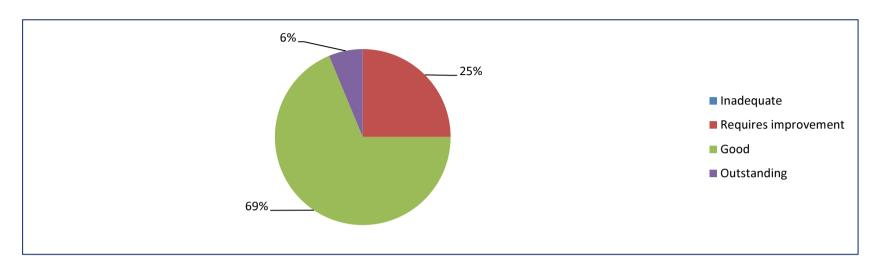
Overview of Quality in Kent – Learning Disability

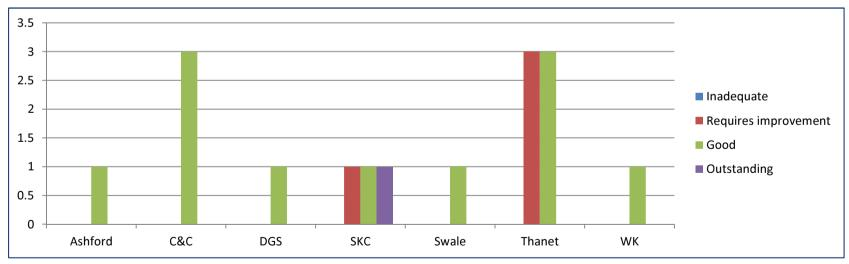






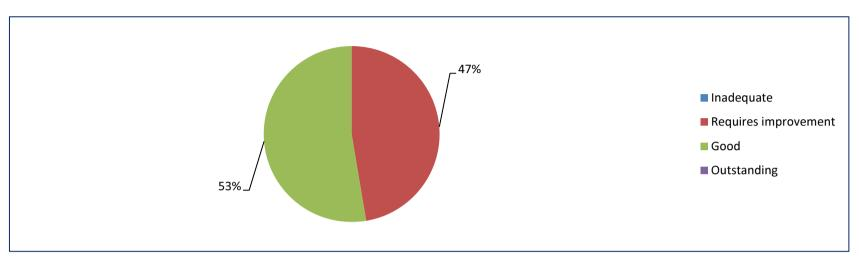
Overview of Quality in Kent – Mental Health

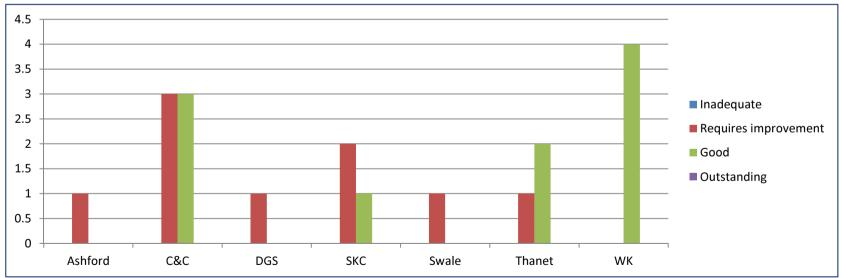






Overview of Quality in Kent – Physical Disability









Christy Holden, Head of Commissioning – Accommodation

